### COP 4610L: Applications in the Enterprise Fall 2007

#### Introduction to Servlet Technology-Part 5

Instructor		r	5	<u>ct</u>	11	211	n	
	•		U.		u	วแ	L IS	

Dr. Mark Llewellyn markl@cs.ucf.edu HEC 236, 407-823-2790 http://www.cs.ucf.edu/courses/cop4610L/fall2007

#### School of Electrical Engineering and Computer Science University of Central Florida



#### Servlets That Return Content Other Than Text/HTML

• The servlets that we have seen so far have all returned content which was text-based. Thus all of the servlets contained the following line of code:

response.setContentType("text/html");

- The Content-Type response header gives the MIME (Multipurpose Internet Mail Extension) type of the response document. Setting the value of this header is so common that the special method setContentType in HttpServletResponse was created.
- MIME types are of the format maintype/subtype for officially registered types. There are many officially registered types, some of which are shown in the table on the next page.
- The officially registered types can be found at <u>http://www.iana.org/assignments/media-types/index.html</u>



### Some Common MIME Types

Туре	Meaning
application/pdf	Acrobat (.pdf) file
application/jar	JAR file
application/vnd.ms-excel	Excel spreadsheet
application/vnd.ms-powerpoint	Powerpoint presentation
application/x-java-vm	Java bytecode (.class) file
application/zip	Zip archive
audio/midi	MIDI sound file
image/gif	GIF image
image/jpeg	JPEG image
text/html	HTML document
text/xml	XML document



#### Example Servlet That Returns An Excel Spreadsheet

- I've put an example on the code page for the class (you can run it directly, but I did not put a reference to it on the servlet index page) of a servlet that returns an Excel spreadsheet to the client.
- I made this servlet very simple and it simply generates the Excel spreadsheet contents and returns it to the client. The servlet code is shown on the next page and the Excel spreadsheet that is returned is shown on the following page.
- Note that this servlet contains the following line of code:

response.setContentType("application/vnd.ms-excel ");

• To execute the servlet type: <u>http://localhost:8080/cop4610/spreadsheet</u>



Mark Llewellyn ©

#### ApplesAndOranges Servlet

```
//Servlet that returns an Excel spreadsheet
//Spreadsheet compares apples and oranges!!
import java.io.*;
import javax.servlet.*;
import javax.servlet.http.*;
public class ApplesAndOranges extends HttpServlet {
  public void doGet(HttpServletRequest request,
                    HttpServletResponse response)
      throws ServletException, IOException {
      response.setContentType("application/vnd.ms-excel");
      PrintWriter out = response.getWriter();
      out.println("\tQ1\tQ2\tQ3\tQ4\tTotal");
      out.println("Apples\t78\t87\t92\t29\t=SUM(B2:E2)");
      out.println("Oranges\t77\t86\t93\t30\t=SUM(B3:E3)");
```



#### Response From ApplesAndOranges Servlet

🗐 h	ttp://loc	alhost:8080	)/cop4610/	spreadshe	et - Micros	oft Interne	t Explore	r			
File	Edit V	ew Insert	Format To	ools Data	Adobe PDF	Go To Fa	vorites H	elp			- <b>-</b>
G	Back 🝷	🕤 -	) 🖻 ổ	) 🔎 Sear	rch 🤺 Fa	vorites 🧭	) 🎬 💈	2 · 🎍	2	12 🔏	
Addr	ess ど ht	tp://localhost:8	8080/cop4610	/spreadsheet						💌 🔁 Go	Links »
	A1	-	fx -								
	A	В	С	D	E	F	G	Н		J	K 📈
1		Q1	Q2	Q3	Q4	Total					
	Apples	78		92	29	286					
	Oranges	77	86	93	30	286					
4											
5											
7											
8											
9											
10											
11											
12											
13											
14											
15											
16											
17											
18 I <b>∢ ∢</b>	A NA	preadsheet	/				<				>
e 1	P PI \S	preausneet	/							Jnknown Zone	



#### Example Servlet That Returns An Image File and Text

- You can return images from a servlet using the MIME type shown on page 6. However, if you also wish to return text along with the image a simple way to do this is to set the MIME type to text/html as before, but simply embed the image in the HTML document using the HTML <img> tag.
- The syntax for this tag is:

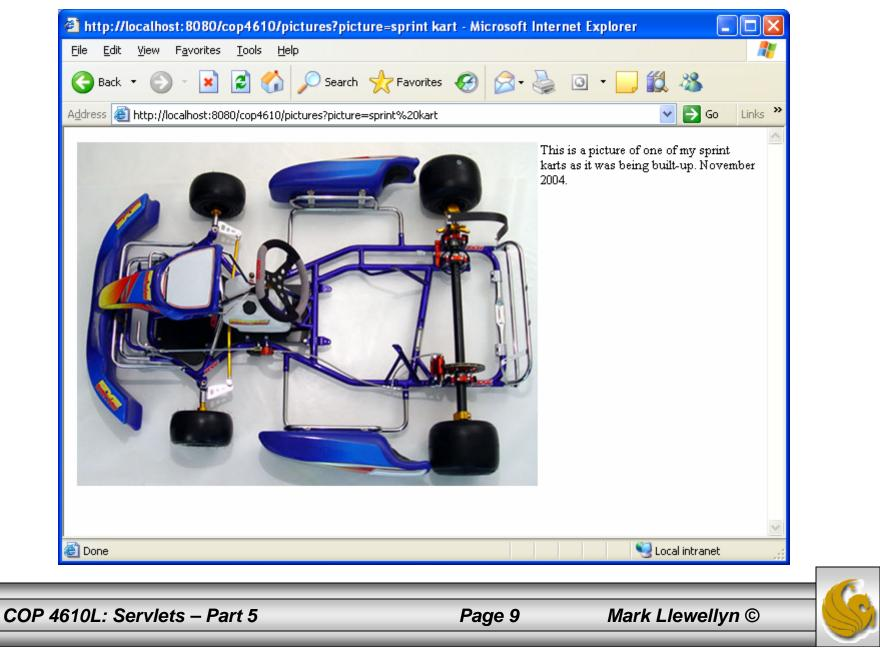
<img src=URL alt=text align = [top | middle | bottom | texttop |... ]>

• The following page illustrates a small servlet that displays such a document. I've modified the servlet index page to handle this servlet. The servlet is sent the name of the picture you wish to display. The servlet assumes that there is an accompanying description file (a .txt file) which provides a description of the picture being displayed. The text file is to be located in the root directory on the C: drive. I've only put two sets of files out there for you to use named: "Eddy Merckx" and "sprint kart". Feel free to add some of your own.



#### ImageContent Servlet // Servlet to display a JREG file with a text file description import javax.servlet.\*; import javax.servlet.http.\*; import java.io.\*; Content-Type is text/html public class ImageContent extends HttpServlet // Process the HTTP Get request public void doGet(HttpServletRequest request, HttpServletResponse response) throws ServletException, 10Exception { response.setContentType("text/html"); HTML <img> PrintWriter out = response.getWriter(); tag String picture = request.getParameter("picture"); out.println("<img src = \"images/" + picture + ".jpq"</pre> + "\" aliqn=left>"); // Read description from a file and send it to the browser BufferedReader in = new BufferedReader(new FileReader( "c:\\" + picture + ".txt")); // Text line from the text file for the description String line; // Read a line from the text file and send it to the browser while ((line = in.readLine()) != null) { out.println(line); out.close();

#### **Output From ImageContent Servlet**



#### Multi-tier Applications: Using JDBC From A Servlet

- Many of today's web applications are three-tier distributed applications, consisting of a user interface, business logic, and a database.
  - The first-tier or front-end is the user interface which is typically created using HTML or XHTML.
  - Using the networking provided by the browser, the user interface communicates with the middle-tier business logic.
  - The middle-tier accesses the third-tier or backend database to manipulate the data.
- The three-tiers will often reside on separate computer systems which are connected through a network.



Mark Llewellyn ©

# Multi-tier Applications: Using JDBC From A Servlet (cont.)

- In multi-tier architectures, web servers are often used in the middle-tier.
- Server-side components, such as servlets, execute in an application server alongside the web server. These components provide the business logic that manipulates the data from databases and communicates with client web browsers.
- Servlets, through JDBC, can interact with database systems.
- We'll develop a small three-tier application that allows the user to interact with a database via a small on-line survey.



Mark Llewellyn ©

#### Multi-tier Applications: Using JDBC From A Servlet (cont.)

- SurveyServlet implements the middle-tier of our application which handles requests from the client browser (the frontend) and provides access to the third-tier – a MySQL database access via JDBC. Copy the mysql-connectorjava.5.0.7-bin.jar file into the WEB-INF/lib folder.
- The servlet will allow the user to select their favorite color.
- When the servlet receives a post request from the web browser (the user has selected their favorite color), the servlet uses JDBC to update the total number of votes for that color choice in the database and returns a dynamically generated XHTML document containing the survey results to the client.

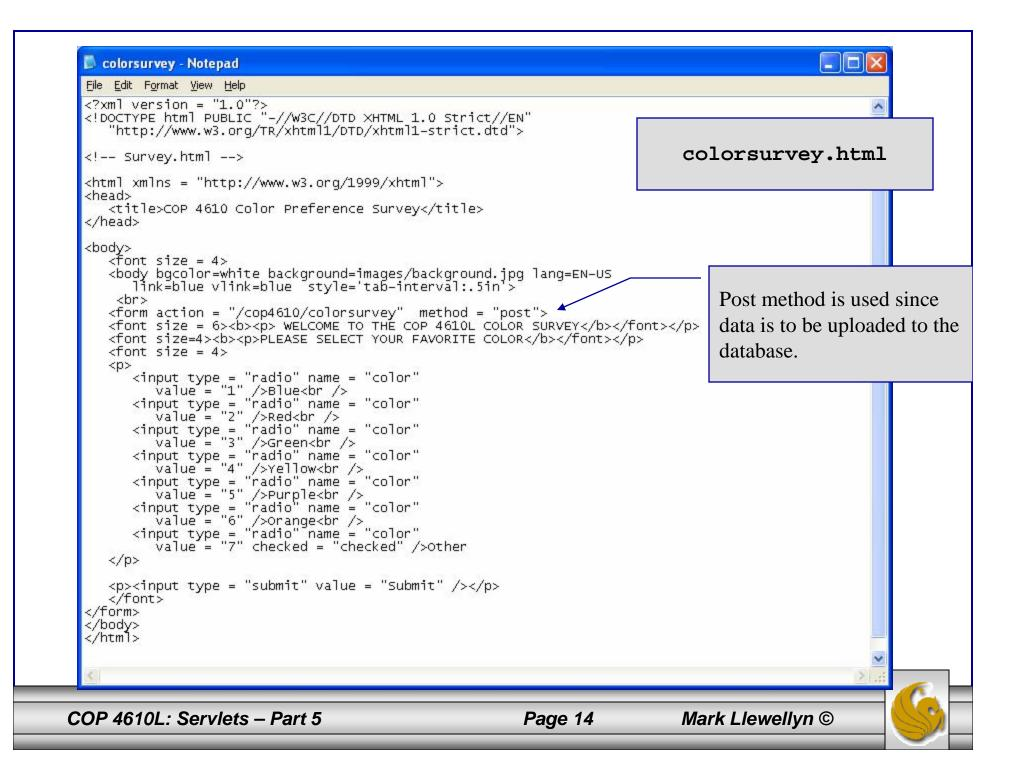


# Multi-tier Applications: Using JDBC From A Servlet (cont.)

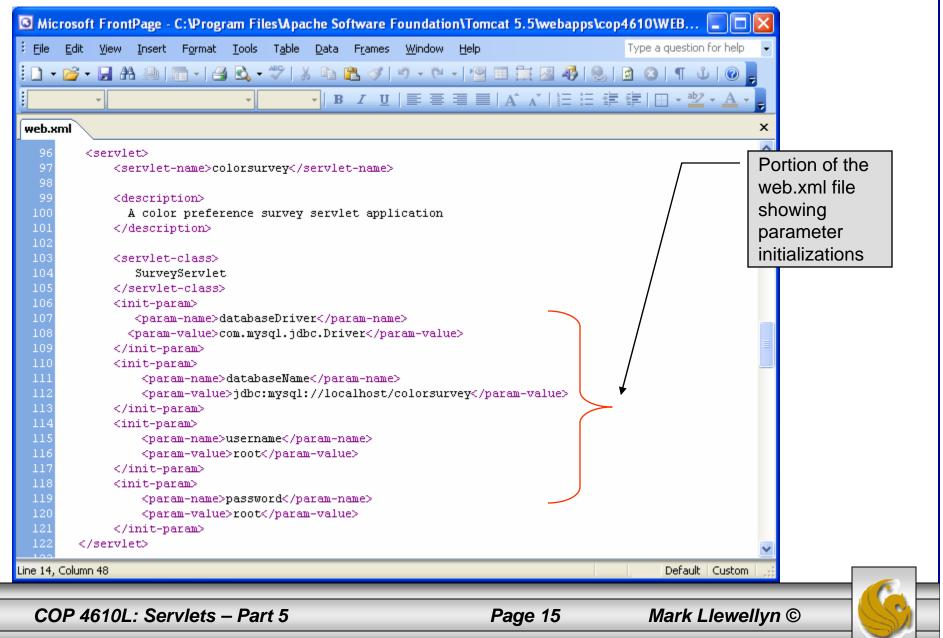
- As before this web application is accessible from our index page using the colorsurvey.html file. The contents of this file are shown on the next page.
- The portion of the web.xml file that pertains to the color survey is shown on page 15.



Mark Llewellyn ©



### Modified web.xml Deployment File



#### SurveyServlet.java

// SurveyServlet.java
// A Web-based survey that uses JDBC from a servlet.

import java.io.PrintWriter;	
import java.io.IOException;	
import java.sql.Connection;	
import java.sql.DriverManager;	
import java.sql.Statement;	
import java.sql.ResultSet;	
import java.sql.SQLException;	
import javax.servlet.ServletConfig;	
import javax.servlet.ServletException;	Setup connection to the
import javax.servlet.UnavailableException;	database
import javax.servlet.http.HttpServlet;	
import javax.servlet.http.HttpServletRequest;	
import javax.servlet.http.HttpServletResponse;	
public class SurveyServlet extends HttpServlet	Statement used for updating
{	the vote count for a color after
private Connection connection; 🚩	the user makes their choice,
private Statement statement:	totaling the votes and
	returning the results of the
	vote.



```
// set up database connection and create SQL statement
public void init( ServletConfig config ) throws ServletException
 // attempt database connection and create Statement
 try
   Class.forName( config.getInitParameter( "databaseDriver" ) );
                                                                              Initialization
   connection = DriverManager.getConnection(
                                                                              values are in the
     config.getInitParameter( "databaseName" ),
                                                                              deployment file
     config.getInitParameter( "username" ),
                                                                              web.xml. See
     config.getInitParameter( "password" ) );
                                                                              page 15 for the
                                                                              details.
   // create Statement to query database
   statement = connection.createStatement();
 } // end try
 // for any exception throw an UnavailableException to
 // indicate that the servlet is not currently available
  catch (Exception exception)
   exception.printStackTrace();
   throw new UnavailableException( exception.getMessage() );
 } // end catch
} // end method init
```

```
// process survey response
```

protected void doPost( HttpServletRequest request, HttpServletResponse response ) throws ServletException, IOException

```
// set up response to client
response.setContentType( "text/html" );
PrintWriter out = response.getWriter();
```

```
// start XHTML document
```

```
out.println( "<?xml version = 1.0"?>" );
```

```
out.printf( "%s%s%s", "<!DOCTYPE html PUBLIC",
```

```
" \"-//W3C//DTD XHTML 1.0 Strict//EN\"",
```

```
" \"http://www.w3.org/TR/xhtml1/DTD/xhtml1-strict.dtd\">\n" );
```

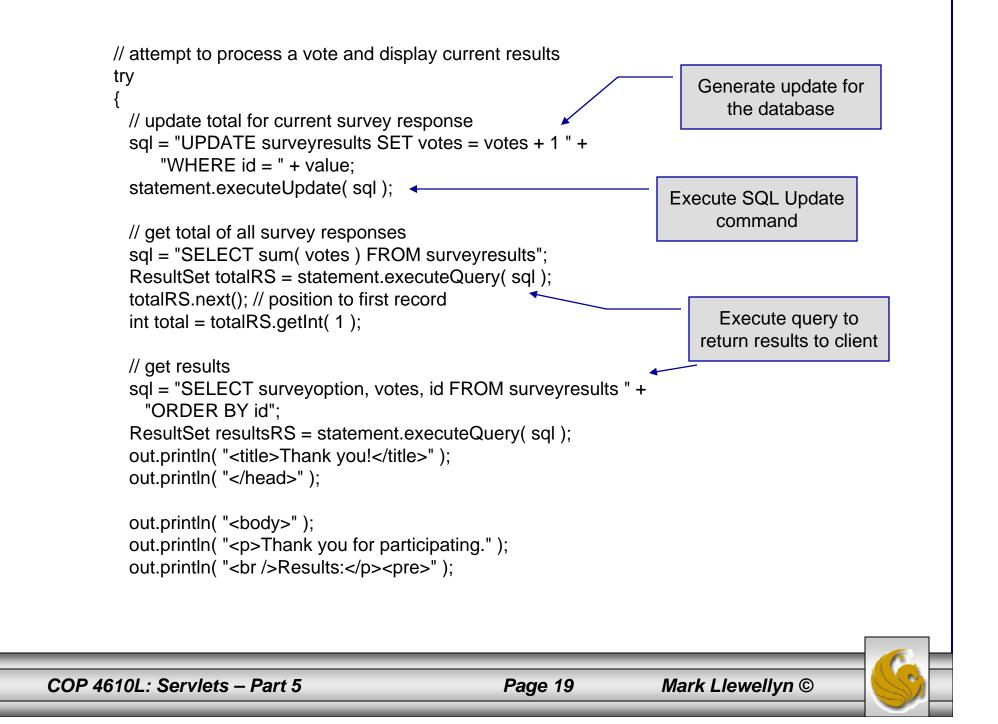
```
out.println(
```

```
"<html xmlns = \"http://www.w3.org/1999/xhtml\">" );
```

```
// head section of document
out.println( "<head>" );
```

```
// read current survey response
int value =
Integer.parseInt( request.getParameter( "color" ) );
String sql;
```





```
// process results
 int votes;
 while (resultsRS.next())
   out.print( resultsRS.getString( 1 ) );
   out.print( ": " );
   votes = resultsRS.getInt( 2 );
   out.printf( "%.2f", (double) votes / total * 100);
   out.print( "% responses: " );
   out.println( votes );
 } // end while
 resultsRS.close();
 out.print( "Total responses: ");
 out.print( total );
 // end XHTML document
 out.println( "</body></html>" );
```

out.close();
} // end try



```
// if database exception occurs, return error page
    catch (SQLException sqlException)
     sqlException.printStackTrace();
     out.println( "<title>Error</title>" );
     out.println( "</head>" );
     out.println( "<body>Database error occurred. " );
     out.println( "Try again later.</body></html>");
     out.close();
   } // end catch
  } // end method doPost
 // close SQL statements and database when servlet terminates
 public void destroy() {
   // attempt to close statements and database connection
    try
     statement.close();
     connection.close();
   } // end try
   // handle database exceptions by returning error to client
    catch( SQLException sqlException )
     sqlException.printStackTrace();
   } // end catch
 } // end method destroy
} // end class SurveyServlet
```



#### HTML Front-end For ColorSurvey Servlet

COP 4610 Color Preference Survey - Microsoft Internet Explo	rer	
<u>File E</u> dit <u>V</u> iew F <u>a</u> vorites <u>T</u> ools <u>H</u> elp		A.
🕝 Back 👻 💿 🕤 🗾 🛃 🏠 🔎 Search 🤺 Favorites 🎸	🕄 🗟 - 🌺 💿 - 🗾	<b>11</b> 48
Address 🕘 http://localhost:8080/cop4610/colorsurvey.html		💙 🛃 Go 🛛 Links 🂙
WELCOME TO THE COP 4610	L COLOR SUR	RVEY
PLEASE SELECT YOUR FAVORITE COLOR		
OBlue	Tenesday and Tenes	and the second
ORed		Contraction of the
OGreen	and the state	The second
○ Yellow		
O Purple		
Orange		
• Other		1 4 1 1 1 1 1 1 1 1 1 1 1 1 1 1 1 1 1 1
Submit		and the second second
	用信意。二月用信	
the second a local second s		SALA DOM NO
		·
Done		Jucal intranet
10L: Servlets – Part 5 F	Page 22 Mai	rk Llewellyn ©

#### Response From ColorSurvey Servlet

